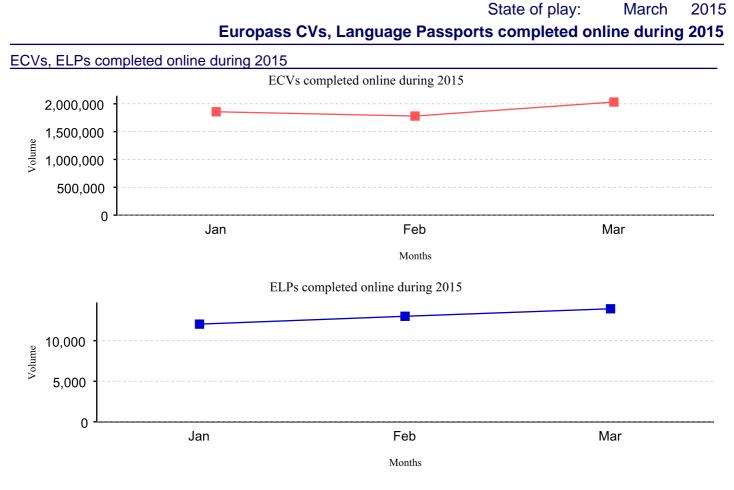






Europass website activity report 2015

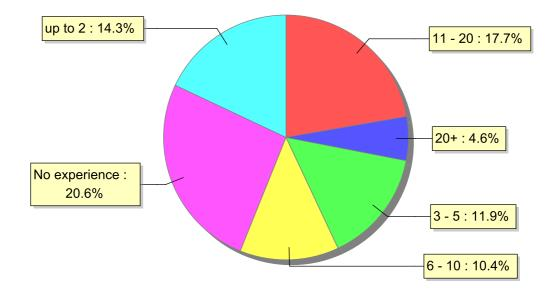


Europass CVs and Language Passports completed online (2015, by month)

	ECV	ELP	Total
January	1,856,605	12,039	1,868,644
February	1,779,624	13,006	1,792,630
March	2,031,426	13,930	2,045,356
Total	5,667,655	38,975	5,706,630

Years of work experience of Europass CV online users (2015)

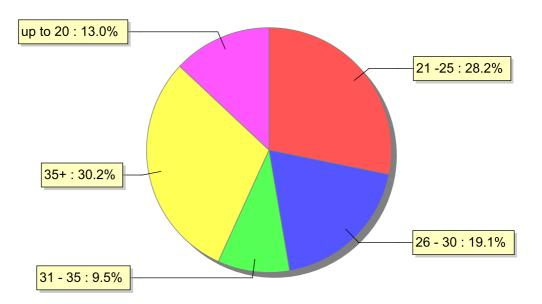
Years of work experience of Europass online CV users (2015)



Years of work experience of Europass online CV users (2015, by month)

	None	up to 2	3 - 5	6 - 10	11 - 20	20+	Month
January	411,965	294,344	245,075	216,017	338,011	96,454	1,601,866
February	392,683	273,509	230,370	203,270	329,925	90,184	1,519,941
March	449,375	303,538	247,742	217,785	390,358	94,022	1,702,820
Total	1,254,023	871,391	723,187	637,072	1,058,294	280,660	4,824,627

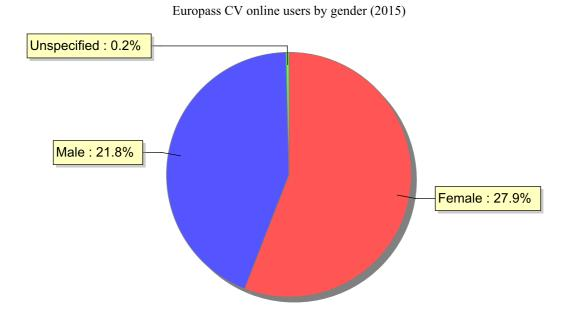
Age of Europass CV online users (2015)



Age of Europass CV online users (2015, by month)

	up to 20	21 - 25	26 - 30	31 - 35	35+	Total
January	136,866	302,461	224,138	95,348	302,532	1,061,345
February	130,960	285,443	193,462	98,083	293,163	1,001,111
March	149,757	319,804	197,436	108,931	351,349	1,127,277
Total	417583	907708	615036	302362	947044	3189733

Europass CV online users by gender (2015)

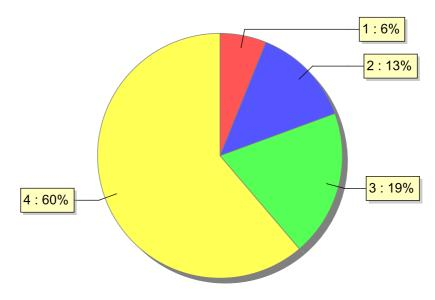


Europass CV online users by gender (2015, by month)

	Female	Male	Unspecifie	Total
January	526,903	436,897	5,694	969,494
February	500,769	404,198	4,136	909,103
March	591,340	436,006	3,553	1,030,899
Total	1,619,012	1,277,101	13,383	2,909,496

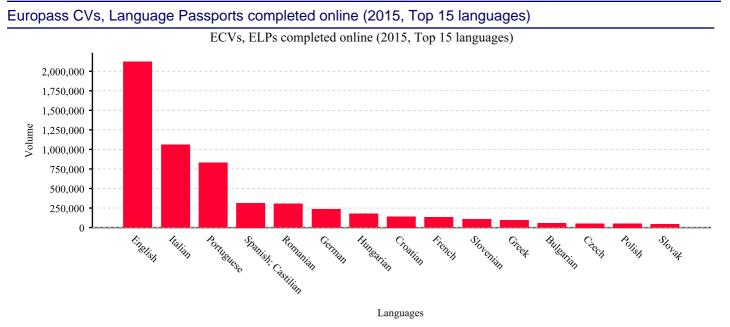
Number of foreign languages spoken by users of Europass online (2015)

Number of foreign languages spoken by users of Europass online (2015)



Number of foreign languages spoken by users of Europass online (2015, by month)

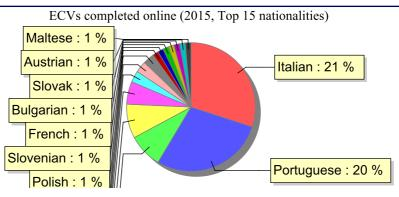
	1	2	3	4	Total
January	574,962	683,338	219,801	59,353	1,537,454
February	508,001	642,064	197,364	54,556	1,401,985
March	542,275	738,376	210,530	55,857	1,547,038
Total	1,625,238	2,063,778	627,695	169,766	4,486,477



ECVs, ELPs completed online (2015, Top 15 languages)

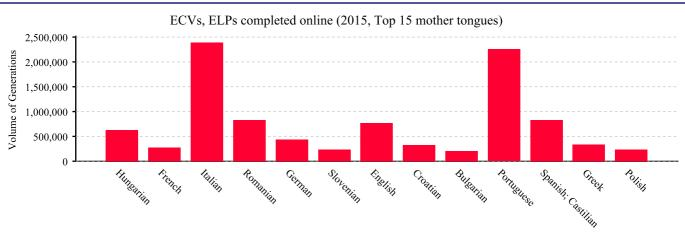
				io langaageo)		
E	CV	E	LP	TO	TAL	
English	2,053,302	English	12,882	English	2,122,632	
Italian	1,036,126	Italian	5,057	Italian	1,059,073	
Portuguese	808,162	German	4,030	Portuguese	829,074	
Spanish;	302,703	Spanish;	3,522	Spanish;	313,516	
Romanian	296,914	Portuguese	2,931	Romanian	305,617	
German	216,102	French	2,420	German	234,985	
Hungarian	166,388	Polish	1,107	Hungarian	178,287	
Croatian	136,174	Romanian	1,098	Croatian	141,724	
French	121,156	Croatian	833	French	132,511	
Slovenian	98,887	Slovenian	634	Slovenian	107,972	
Greek	89,641	Hungarian	558	Greek	91,493	
Bulgarian	52,402	Greek	545	Bulgarian	54,742	
Czech	49,009	Turkish	541	Czech	52,772	
Polish	48,055	Dutch	519	Polish	52,043	
Slovak	38,769	Finnish	506	Slovak	40,433	
Rest	150,959	Rest	1,752	Rest	159,863	
Total	5,664,749	Total	38,935	Total	5,876,737	





ECVs completed online (2015, Top 15 nationalities)

Nationality	ECV
Italian	2,175,408
Portuguese	2,096,400
Spanish	714,070
Romanian	675,588
Hungarian	423,272
German	302,223
Croatian	225,016
Greek	210,729
Polish	192,887
Slovenian	185,389
French	174,952
Bulgarian	144,118
Slovak	134,037
Austrian	114,073
Maltese	110,445
Rest	6,012,740
Total	10,284,567

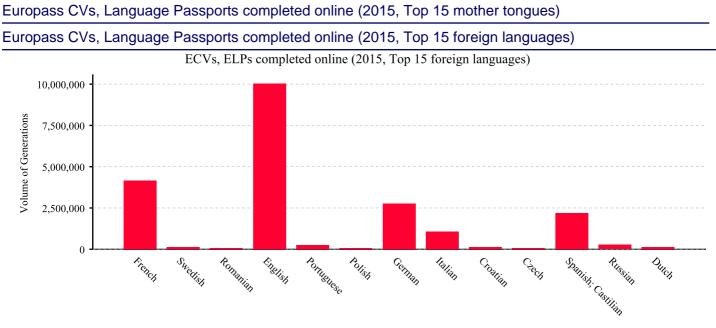


Europass CVs, Language Passports completed online (2015, Top 15 mother tongues)

Languages

ECVs, ELPs completed online (2015, Top 15 mother tongues)

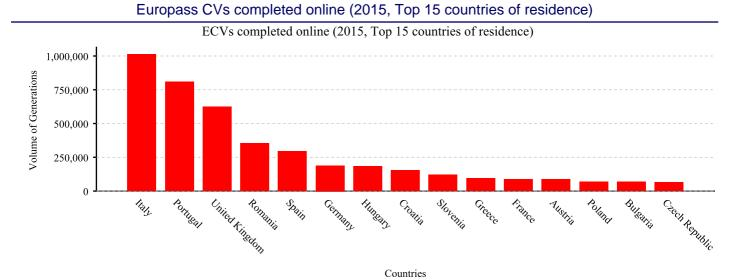
EC	CV V	EI	LP	TO	TAL		
Italian	2,317,697	Italian	15,121	Italian	2,394,601		
Portuguese	2,179,571	Portuguese	12,938	Portuguese	2,254,755		
Romanian	802,956	Spanish;	7,729	Romanian	830,367		
Spanish;	795,738	German	5,826	Spanish;	828,415		
English	762,358	Romanian	4,550	English	771,399		
Hungarian	602,373	Hungarian	3,635	Hungarian	628,479		
German	415,823	French	3,303	German	440,014		
Greek	325,370	Polish	2,706	Greek	335,065		
Croatian	309,936	Croatian	2,349	Croatian	323,210		
French	264,409	Greek	2,036	French	278,314		
Slovenian	225,365	English	1,874	Slovenian	238,290		
Polish	222,013	Slovenian	1,537	Polish	233,139		
Bulgarian	196,939	Finnish	1,512	Bulgarian	204,783		
Slovak	153,850	Turkish	1,458	Slovak	160,181		
Czech	137,552	Bulgarian	1,456	Czech	144,203		
Rest	919,105	Rest	7,769	Rest	958,175		
Total	10,631,055	Total	75,799	Total	11,023,390		



Languages

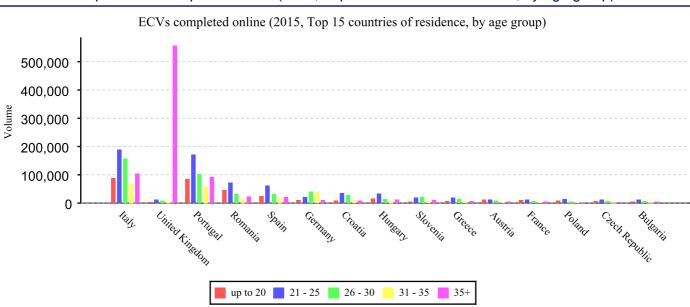
ECVs, ELPs completed online (2015, Top 15 foreign languages)

EC	CV	E	LP	TO	TAL
English	9,661,192	English	74,764	English	10,050,984
French	4,020,221	French	26,768	French	4,158,825
German	2,662,176	German	18,083	German	2,759,798
Spanish;	2,125,307	Spanish;	17,147	Spanish;	2,210,194
Italian	1,025,834	Italian	8,226	Italian	1,067,786
Russian	262,645	Portuguese	2,273	Russian	272,336
Portuguese	259,024	Swedish	1,913	Portuguese	269,523
Swedish	139,544	Russian	1,793	Swedish	147,068
Croatian	135,892	Dutch	1,238	Croatian	143,968
Dutch	120,137	Croatian	971	Dutch	126,364
Polish	82,411	Polish	721	Polish	86,054
Romanian	75,376	Turkish	617	Romanian	78,351
Czech	62,175	Romanian	604	Czech	65,009
Catalan;	57,906	Czech	514	Catalan;	60,200
Turkish	57,304	Finnish	440	Turkish	59,722
Rest	601,403	Rest	4,720	Rest	626,289
Total	21,348,547	Total	160,792	Total	22,182,471



ECVs completed online (2015, Top 15 countries of residence)

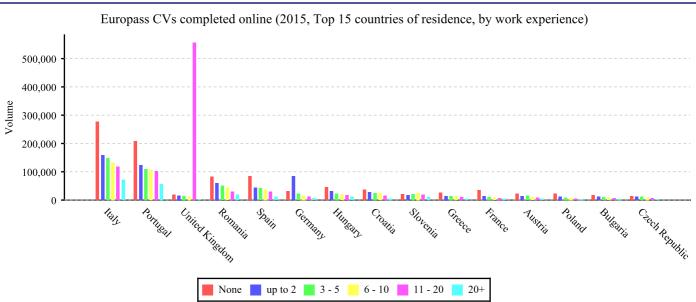
ECV
1,013,335
808,359
623,962
353,617
294,125
189,485
182,476
154,049
121,484
95,967
87,291
86,446
69,624
69,092
64,403
758,623
4,996,819



Europass CVs completed online (2015, Top 15 countries of residence, by age group)

ECVs completed online (2015, Top 15 countries of residence, by age group)

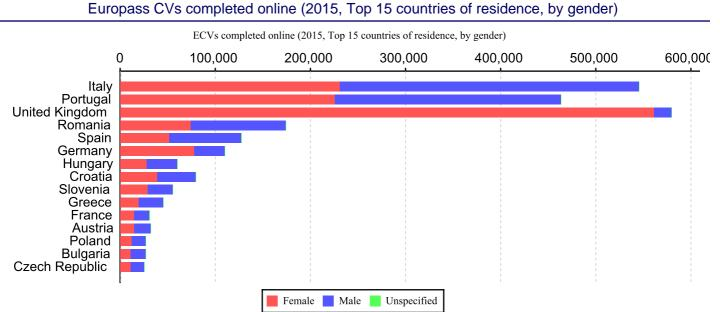
	up to 20	21 - 25	26 - 30	31 - 35	35+	Subtotal
Austria	12,458	11,608	8,100	3,137	4,846	40,149
Bulgaria	5,439	11,152	6,508	2,084	4,402	29,585
Croatia	9,049	34,220	27,315	10,056	9,097	89,737
Czech	6,397	12,798	6,922	1,982	3,249	31,348
France	10,230	11,581	6,202	2,819	5,602	36,434
Germany	9,924	21,231	40,735	38,532	9,807	120,229
Greece	5,984	19,411	13,893	7,004	7,138	53,430
Hungary	14,692	32,825	13,805	5,641	12,241	79,204
Italy	87,485	189,227	157,531	68,994	103,462	606,699
Poland	8,451	12,898	5,666	2,560	2,235	31,810
Portugal	83,788	170,610	101,772	56,991	90,936	504,097
Romania	45,449	71,884	30,708	12,775	22,905	183,721
Slovenia	4,233	18,974	20,631	8,580	11,085	63,503
Spain	25,051	61,407	32,331	14,417	21,606	154,812
United	3,651	11,961	8,797	3,757	556,012	584,178
Subtotal	332,281	691,787	480,916	239,329	864,623	2,608,936
Rest	66,656	160,252	88,610	37,439	41,540	758543
Total	398,937	852,039	569,526	276,768	906,163	3003433



Europass CVs completed online (2015, Top 15 countries of residence, by work experience)

ECVs completed online (2015, Top 15 countries of residence, by work experience)

	None	up to 2	3 - 5	6 - 10	11 - 20	20+	Total
Austria	23,395	13,489	14,902	9,933	8,595	4,607	74,921
Bulgaria	17,849	11,687	9,939	8,439	6,523	3,840	58,277
Croatia	37,033	28,334	24,976	24,112	15,255	5,641	135,351
Czech	14,236	12,182	11,538	9,216	6,191	3,053	56,416
France	34,199	13,683	10,768	8,492	7,558	4,963	79,663
Germany	30,794	84,739	21,940	15,982	12,213	5,854	171,522
Greece	26,396	14,644	14,224	13,893	10,472	4,283	83,912
Hungary	45,541	30,930	23,063	19,127	17,184	12,317	148,162
Italy	277,195	158,905	147,475	132,980	118,202	71,791	906,548
Poland	22,885	12,466	9,331	7,221	4,118	1,987	58,008
Portugal	208,423	123,624	108,973	106,544	102,984	56,874	707,422
Romania	82,965	60,221	50,674	43,882	29,926	19,118	286,786
Slovenia	21,196	17,023	21,362	24,851	18,845	9,975	113,252
Spain	85,052	44,656	42,233	37,609	29,036	11,907	250,493
United	19,429	16,048	14,400	12,444	555,547	2,733	620,601
Subtotal	946,588	642,631	525,798	474,725	942,649	218,943	3,751,334
Rest	194,341	148,848	125,652	95,078	59,482	29,263	758623
Total	1,140,929	791,479	651,450	569,803	1,002,131	248,206	4996819



ECVs completed online (2015, Top 15 countries of residence, by gender)

	Female	Male	Unspecified	Subtotal
Austria	14,741	17,668	6	32,415
Bulgaria	11,451	15,405	6	26,862
Croatia	38,996	40,890	10	79,896
Czech Republic	11,294	14,107	21	25,422
France	14,734	15,927	628	31,289
Germany	77,541	32,596	16	110,153
Greece	19,392	26,263	25	45,680
Hungary	27,598	32,587	15	60,200
Italy	231,120	314,626	144	545,890
Poland	12,134	15,070	29	27,233
Portugal	225,726	237,998	86	463,810
Romania	74,014	100,304	109	174,427
Slovenia	29,031	26,587	6	55,624
Spain	51,636	75,972	112	127,720
United Kingdom	560,973	18,782	42	579,797
Subtotal	1,400,381	984,782	1,255	2,386,418
Rest	151,027	207,231	223	758623
Total	1,551,408	1,192,013	1,478	4996819